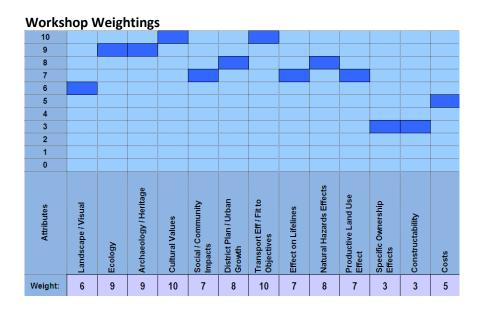
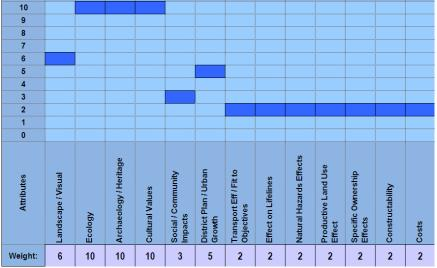
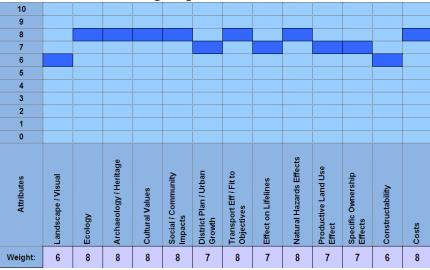
APPENDIX 12 – WEIGHTING SYSTEMS APPLIED IN ANALYSIS (See explanation in section 4.6 of report)



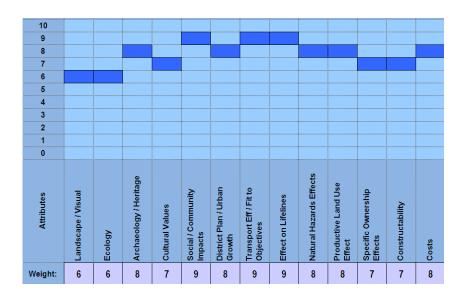
RMA Section 6 Emphasis Weighting



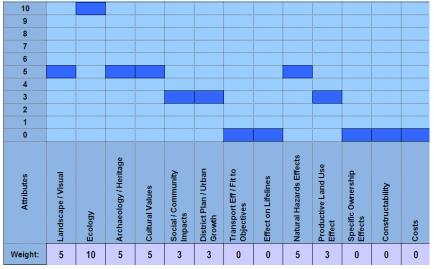
RMA Part 2 Balanced Weighting



Community Weighting System



Environmental (Quadruple Bottom Line) Weighting



Social (Quadruple Bottom Line) Weighting



Cultural (Quadruple Bottom Line) Weighting

