

This graphic has been prepared by Boffa Miskell Limited on the specific instructions of our Client. It is accurate information provided by the Client or any external source. This graphic has been prepared by Boffa Miskell Limited on the specific instructions of our Client. It is accurate information provided by the Client or any external source.



THE CONTRACTOR SHALL BE PROVIDED WITH CAD LINEWORK FOR ALL ARTWORKS IN ORDER FOR THE APPROPRIATE SPECIALIST TO PREPARE SHOP DRAWINGS. SHOP DRAWINGS TO BE PREPARED IN CONJUNCTION WITH THE ARTIST FOR THEIR APPROVAL PRIOR TO IMPLEMENTATION. ALL ARTWORKS SHALL BE IMPLEMENTED AS A SMALL REPRESENTATIVE TEST SECTION FOR APPROVAL PRIOR TO COMPLETION OF THE WORK.

FIGURED DIMENSIONS TO BE TAKEN IN PREFERENCE TO SCALED DIMENSIONS.

14.08.19 FOR TENDER

CONSULTANTS

FOR TENDER

Section 2

**DETAILS** 

Design GTi & TNg | Scale Drawn LCh AS SHOWN Check MLe Appv'd MLe

DRAWING NO. REVISION

05.12.2018

80504522-C4-0402-G1600

NOTE:

STEEL SHEET THICKNESS TO BE 5mm AND COATED WITH THE SAME FINISHING AS THE BRIDGE B6 BALUSTRADE.

PATTERN CONSISTS OF 2mm AND 2.5mm PERFORATED HOLES SCATTERED RANDOMLY WITH 3.3mm SPACING.

DETAIL - S06 FALL PROTECTION SCREEN WITH ARTWORK INTEGRATED Scale: 1:5 @ A1 1:10 @ A3

Printed 20/08/2019 11:09:39 AM

NOTES THE CONTRACTOR SHALL BE PROVIDED WITH CAD LINEWORK FOR ALL ARTWORKS IN ORDER FOR THE APPROPRIATE SPECIALIST TO PREPARE SHOP DRAWINGS. SHOP DRAWINGS TO BE PREPARED IN CONJUNCTION WITH THE ARTIST FOR THEIR APPROVAL PRIOR TO IMPLEMENTATION. ALL ARTWORKS SHALL BE IMPLEMENTED AS A SMALL REPRESENTATIVE TEST SECTION FOR APPROVAL PRIOR TO COMPLETION OF THE WORK.

FIGURED DIMENSIONS TO BE TAKEN IN PREFERENCE TO SCALED DIMENSIONS.

REV DATE DESCRIPTION - 08.04.19 FOR INFORMATION A 14.08.19 FOR TENDER

This graphic has been prepared by Boffa Miskell Limited on the specific instructions of our Client. It is solely for our Client or any external source. Where information has been assumed that it is accurate information has been supplied by the Client or any external source.

AUCKLAND TRANSPORT CONSULTANTS

FOR TENDER

**DETAILS** 

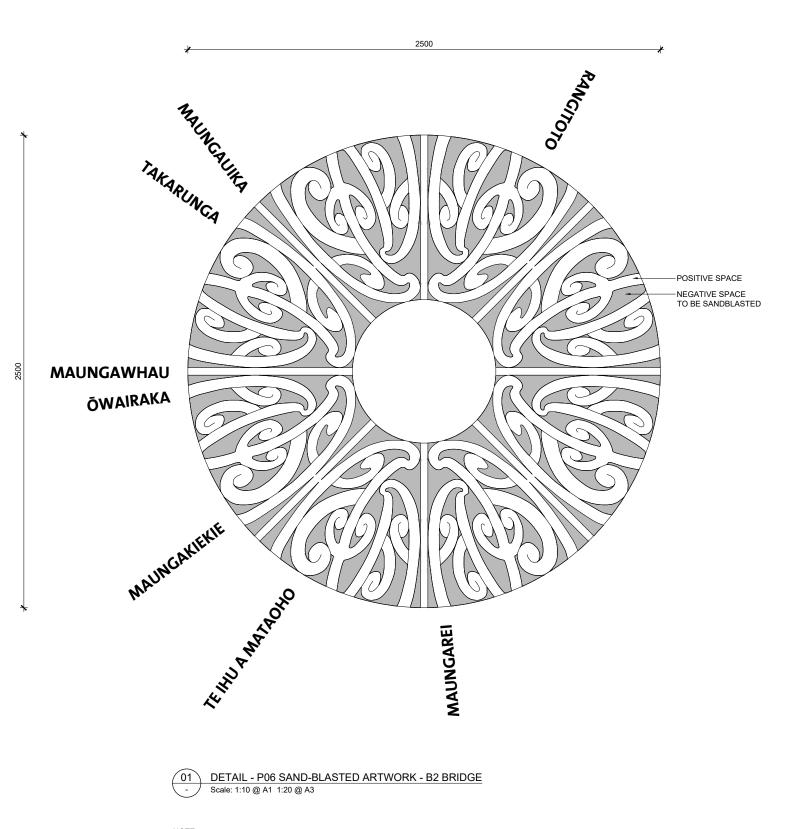
TE ARA KI UTA KI TAI Section 2

Design TNg Drawn LCh Check MLe Appv'd MLe

AS SHOWN

05.12.2018 DRAWING NO.

80504522-C4-0402-G1601 (A)



NEGATIVE SPACE TO BE SANDBLASTED POSITIVE SPACE

5870

NOTE:

LOCATION AND ORIENTATION TO BE LOCATED ONSITE BY ARTIST.

PLACEHOLDER TEXT IS SHOWN. CONFIRMATION OF TEXT AND LOCATION TO BE PROVIDED BY PROJECT ARTIST.

DETAIL - P06 SAND-BLASTED ARTWORK - B6 BRIDGE SOUTH Scale: 1:20 @ A1 1:40 @ A3

NOTE:

LOCATION AND ORIENTATION TO BE LOCATED ONSITE BY ARTIST.



THE CONTRACTOR SHALL BE PROVIDED WITH CAD LINEWORK FOR ALL ARTWORKS IN ORDER FOR THE APPROPRIATE SPECIALIST TO PREPARE SHOP DRAWINGS. SHOP DRAWINGS TO BE PREPARED IN CONJUNCTION WITH THE ARTIST FOR THEIR APPROVAL PRIOR TO IMPLEMENTATION.

ALL ARTWORKS SHALL BE IMPLEMENTED AS A SMALL REPRESENTATIVE TEST SECTION FOR APPROVAL PRIOR TO COMPLETION OF THE WORK.

FIGURED DIMENSIONS TO BE TAKEN IN PREFERENCE TO SCALED DIMENSIONS.

FOR INFORMATION FOR INFORMATION FOR TENDER REVISED FOR TENDER

This graphic has been prepared by Boffa Miskell Limited on the specific instructions of our Client. It is solely for our Client's use in accordance with the agreed scope of work. Any use or reliance by a third party is at that party's own risk. Where information has been supplied by the Client or obtained from other external sources, it has been assumed that it is accurate. No liability or responsibility is accepted by Boffa Miskell Limited for any errors or omissions to the extent that they arise from inaccurate information provided by the Client or any external sources.

AUCKLAND TRANSPORT CONSULTANTS

**DETAILS** 

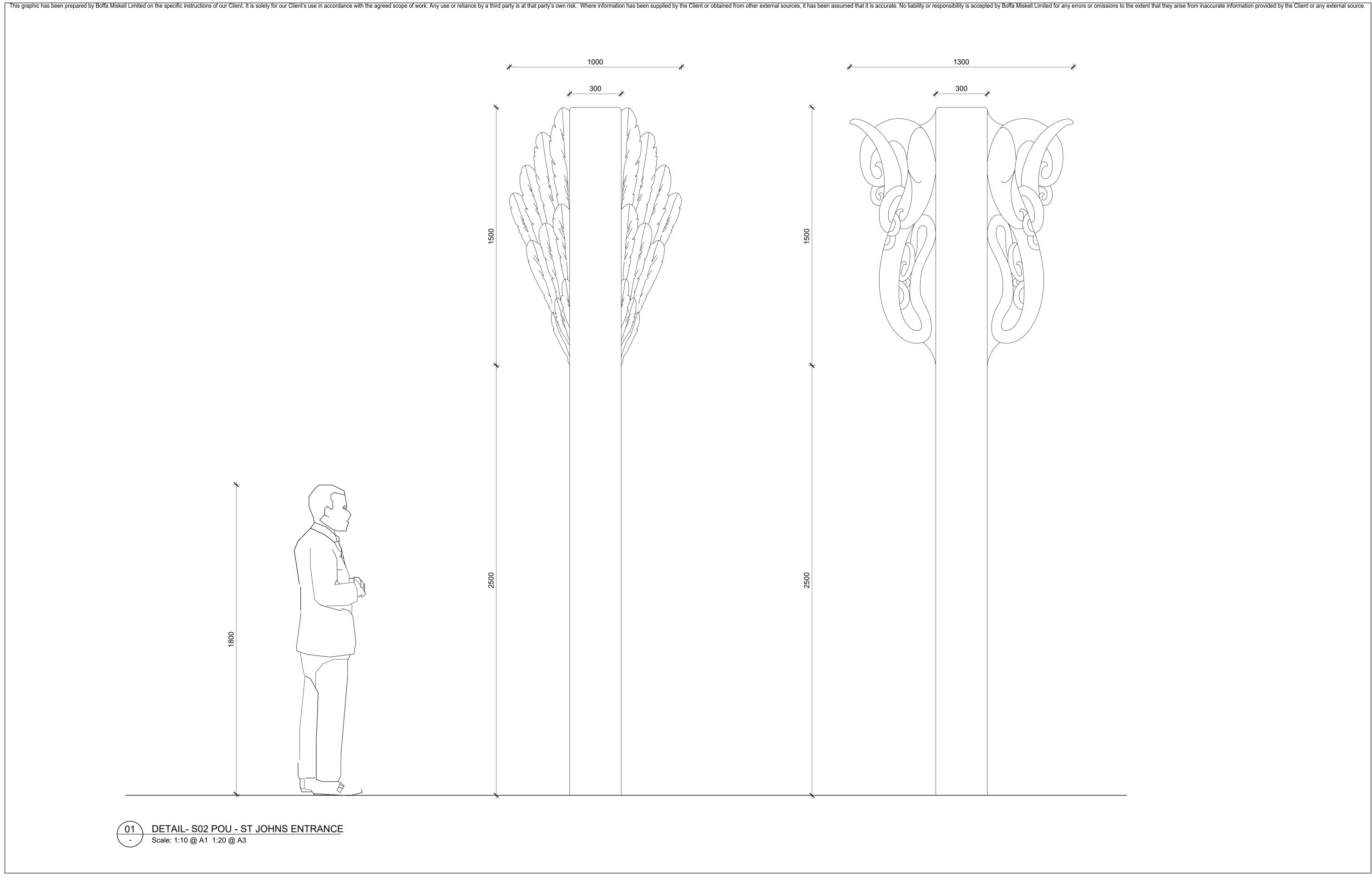
TE ARA KI UTA KI TAI Section 2

Design GTi & TNg Scale
Drawn LCh
Check MLe
Appv'd MLe 05.12.2018

REVISION

80504522-C4-0402-G1602 (C)

FOR TENDER





NOTES

THE CONTRACTOR SHALL BE PROVIDED WITH CAD LINEWORK FOR ALL ARTWORKS IN ORDER FOR THE APPROPRIATE SPECIALIST TO PREPARE SHOP DRAWINGS. SHOP DRAWINGS TO BE PREPARED IN CONJUNCTION WITH THE ARTIST FOR THEIR APPROVAL PRIOR TO IMPLEMENTATION.

ALL ARTWORKS SHALL BE IMPLEMENTED AS A SMALL REPRESENTATIVE TEST SECTION FOR APPROVAL PRIOR TO COMPLETION OF THE WORK.

FIGURED DIMENSIONS TO BE TAKEN IN PREFERENCE TO SCALED DIMENSIONS.

REV DATE DESCRIPTION

- 18.12.18 FOR INFORMATION
A 19.02.19 FOR INFORMATION
B 08.04.19 FOR INFORMATION
C 14.08.19 FOR TENDER

AUCKLAND TRANSPORT

CONSULTANTS

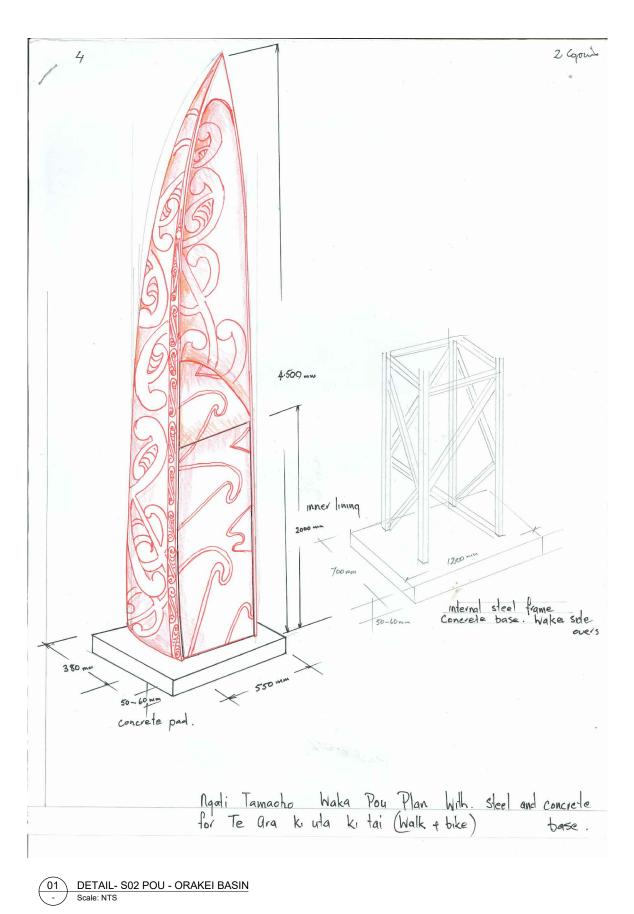
FOR TENDER

DETAILS

TE ARA KI UTA KI TAI Section 2

Design GTi Drawn LCh Check MLe Appv'd MLe Scale Date 05.12.2018

DRAWING NO. REVISION 80504522-C4-0402-G1603 (C)



2 Copin 4.500 mw inner lining internal steel frame Concrete base. Wake side Agali Tamaoho Waka Pou Plan With Steel and concrete

02 DETAIL- S02 POU - ORAKEI BASIN Scale: NTS

THE CONTRACTOR SHALL BE PROVIDED WITH CAD LINEWORK FOR ALL ARTWORKS IN ORDER FOR THE APPROPRIATE SPECIALIST TO PREPARE SHOP DRAWINGS. SHOP DRAWINGS TO BE PREPARED IN CONJUNCTION WITH THE ARTIST FOR THEIR APPROVAL PRIOR TO IMPLEMENTATION.

ALL ARTWORKS SHALL BE IMPLEMENTED AS A SMALL REPRESENTATIVE TEST SECTION FOR APPROVAL PRIOR TO COMPLETION OF THE WORK.

FIGURED DIMENSIONS TO BE TAKEN IN PREFERENCE TO SCALED DIMENSIONS.

AUCKLAND TRANSPORT CONSULTANTS

**DETAILS** 

TE ARA KI UTA KI TAI Section 2

Design TNg Drawn TNg Check MLe Appv'd MLe DRAWING NO.

Scale AS SHOWN Date 05.12.2018

80504522-C4-0402-G1604 ( - )

