## DRAFT

# Land Transport Rule Omnibus Amendment 2016

Rule 10012

Land Transport Rules are law produced by the NZ Transport Agency for the Minister of Transport. This is the public consultation (yellow) draft of Land Transport Rule: Omnibus Amendment 2016.

If you wish to comment on this draft Rule, please see the information about making a submission in the accompanying explanatory material. The deadline for submissions is **Friday 12 August 2016**.

# Land Transport Rule Omnibus Amendment 2016 Contents

Section 1	Preliminary	5
1.1	Title	5
1.2	Principal rules amended	5
1.3	Commencement	5
Section 2	Door Retention Systems	6
2.1	Amendment to Land Transport Rule: Door Retention Systems 2001	6
Section 3	Heavy-vehicle Brakes	6
3.1	Amendment to Land Transport Rule: Heavy-vehicle Brakes 2006	6
Section 4	Heavy Vehicles	6
4.1	Amendment to Land Transport Rule: Heavy Vehicles 2004	6
Section 5	Passenger Service Vehicles	7
5.1	Amendment to Land Transport Rule: Passenger Service Vehicles 1999	7
Section 6	Road User	7
6.1	Amendments to Land Transport (Road User) Rule 2004	7
Section 7	Seatbelts and Seatbelt Anchorages	9
7.1	Amendments to Land Transport Rule: Seatbelts and Seatbelt Anchorages 2002	9
Section 8	Setting of Speed Limits	10
8.1	Amendments to Land Transport Rule: Setting of Speed Limits 2003	10
Section 9	Steering Systems	11
9.1	Amendments to Land Transport Rule: Steering Systems 2001	11
Section 10	Traffic Control Devices	11
10.1	Amendments to Land Transport Rule: Traffic Control Devices 2004	11
Section 11	Tyres and Wheels	13
11.1	Amendment to Land Transport Rule: Tyres and Wheels 2001	13
Section 12	Vehicle Dimensions and Mass	13
12.1	Amendment to Land Transport Rule: Vehicle Dimensions and Mass 2002	13
Section 13	Vehicle Equipment	13
13.1	Amendments to Land Transport Rule: Vehicle Equipment 2004	13
Section 14	Vehicle Exhaust Emissions	14
14.1	Amendments to Land Transport Rule: Vehicle Exhaust Emissions 2007	14
Section 15	Vehicle Lighting	14
15.1	Amendments to Land Transport Rule: Vehicle Lighting 2004	14
Section 16	Vehicle Standards Compliance	15
16.1	Amendment to Land Transport Rule: Vehicle Standards Compliance 2002	15
Schedule 1	Signs	16
Schedule 2	Markings	19
Schedule 3	Traffic Signals	20

## Section 1 Preliminary

#### 1.1 Title

This Rule is the Land Transport Rule: Omnibus Amendment 2016.

#### 1.2 Principal rules amended

This Rule amends the following Land Transport Rules:

- (a) Door Retention Systems 2001;
- (b) Heavy-vehicle Brakes 2006;
- (c) Heavy Vehicles 2004;
- (d) Passenger Service Vehicles 1999;
- (e) Road User 2004;
- (f) Seatbelts and Seatbelt Anchorages 2002;
- (g) Setting of Speed Limits 2003;
- (h) Steering Systems 2001;
- (i) Traffic Control Devices 2004;
- (j) Tyres and Wheels 2001;
- (k) Vehicle Dimensions and Mass 2002;
- (l) Vehicle Equipment 2004;
- (m) Vehicle Exhaust Emissions 2007;
- (n) Vehicle Lighting 2004;
- (o) Vehicle Standards Compliance 2002.

#### 1.3 Commencement

This Rule comes into force on [1 November 2016].

## Section 2 Door Retention Systems

2.1	Amendment to Land Transport Rule: Door Retention Systems 2001		
2.1(1)	This section amends Land Transport Rule: Door Retention Systems 2001.		
2.1(2)	Replace <i>clause 2.2(4)</i> with:		
	2.2(4)	A door	must be operable:
		(a)	from outside the vehicle; and
		(b)	by any occupant seated by the door, from inside a motor vehicle, except as specified in $2.2(6)$ .

## Section 3 Heavy-vehicle Brakes

3.1	Amendment to Land Transport Rule: Heavy-vehicle Brakes 2006
3.1(1)	This section amends Land Transport Rule: Heavy-vehicle Brakes 2006.
3.1(2)	In <i>Part 2, Definitions</i> , the definition of <b>'Twin-steer axle set'</b> , replace "a tandem axle set" with "an axle set of two axles".

## Section 4 Heavy Vehicles

#### 4.1 Amendment to Land Transport Rule: Heavy Vehicles 2004

- 4.1(1) This section amends *Land Transport Rule: Heavy Vehicles 2004*.
- 4.1(2) In *Part 2, Definitions*, the definition of **'Twin-steer axle set**', replace "a tandem axle set" with "an axle set of two axles".

#### Section 5 Passenger Service Vehicles

#### 5.1 Amendment to Land Transport Rule: Passenger Service Vehicles 1999

- 5.1(1) This section amends Land Transport Rule: Passenger Service Vehicles 1999
- 5.1(2) Replace *clause* 6.5(2) with:

5.5(2)	-	ions must be carried out by an electrician or electrical or registered under the Electricity Act 1992 unless:
	(a)	the vehicle is a hybrid electric- or a battery- or a fuel cell –powered electric passenger service vehicle; and
	(b)	the inspector has been trained by the vehicle manufacturer or has an equivalent qualification for safely working with high voltage vehicles.

### Section 6 Road User Rule

#### 6.1 Amendments to Land Transport (Road User) Rule 2004 6.1(1)This section amends Land Transport (Road User) Rule 2004. 6.1(2)In *clause 1.6*, the definition of 'defence force emergency vehicle'— (a) in paragraph (b), after "vehicle" insert "operated by the New Zealand Defence Force"; and (b) in paragraph (c), replace "Force" with "Force; or"; and (c) after paragraph (c), insert: (d) a counter-terrorism response vehicle operated by the New Zealand Defence Force. 6.1(3)In *clause 1.6*, the definition of 'Intersection' in paragraph (a), replace "but" with "and"; and (a) after paragraph (a) insert: (b) in relation to the intersection or meeting of a roadway and a (ab)

cycle path or shared path means the area contained within the

		prolongation or connection of the lateral boundary lines of the roadway and the cycle path or shared path; and		
6.1(4)	After clause 2.7(b)(iii), insert:			
	(iv)	is passing a cyclist and encroaches on the flush median for the minimum distance necessary to complete the manoeuvre safely.		
6.1(5)	After <i>cla</i>	ause 4.1(3), insert:		
	4.1(4)	<ul> <li>A driver, cyclist, or pedestrian approaching or entering a section of roadway, cycle path or shared path controlled by a stop sign, installed where the cycle path or shared path crosses the roadway, must— <ul> <li>(a) stop before entering the path of any possible vehicle or pedestrian flow at such a position as to be able to ascertain whether the way is clear to proceed; and</li> <li>(b) give way to any vehicles or pedestrians that are not controlled by a stop sign and that are approaching or crossing the intersection.</li> </ul> </li> </ul>		
	4.1(5)	A driver, cyclist, or pedestrian approaching or entering a section of roadway, cycle path, or shared path controlled by a give way sign, installed where the cycle path or shared path crosses the roadway, must give way to any vehicles or pedestrians that are approaching or crossing the intersection and are not controlled by a stop sign or give way sign.		
6.1(6)	After <i>clause 4.5(2),</i> insert:			
	(3) (4)	Despite 2.3(4) or anything in <i>Part 3</i> , a driver approaching an intersection or an area controlled by traffic signals must not enter a cycle lane if the driver's intended passage or exit from that cycle lane is blocked by stationary traffic. <i>Subclause (3)</i> does not apply to a cyclist or a driver of an emergency vehicle being used in an emergency.		
6.1(7)	Replace	e clause 5.8 with:		
	5.8	<b>Speed limit where warning sign advises of incident</b> A driver must not exceed 20 km per hour after passing a warning sign advising of an incident, such as a breakdown, crash or emergency, and before arriving at a point clear of the incident for which the sign was installed.		
6.1(8)	After <i>cla</i>	ause 6.6(b), insert:		

		d the special vehicle lane is a cycle lane bus stop to allow passengers to board
6.1(9)	Replace <i>clause 11.12(1)</i> with:	
		e on a road must use a headlamp, l-facing position lamp—
	(a) between the time and	es of sunset and the following sunrise;
		there is not sufficient daylight to ible a person or vehicle at a distance of
6.1(10)	In <i>clause 11.12(2)</i> , replace "the h <i>(1)(a)</i> and <i>(b)</i> ":	nours of darkness" with "the times in

# Section 7 Seatbelts and Seatbelt Anchorages

7.1		dments to Land Transport Rule: Seatbelts and lt Anchorages 2002	
7.1(1)	This section amends Land Transport Rule: Seatbelts and Seatbelt Anchorages 2002.		
7.1(2)	Replace <i>clause 3.2(3)(b)</i> with:		
	(b)	seatbelts that comply with 3.2(4) in at least as many rear seating positions as the number of sleeping berths exceeds the number of front seating positions; and	
7.1(3)	After clause 3.2(3), insert:		
	3.2(4)	Seatbelts fitted in rear seating positions must comply with the requirements for Class MB vehicles in <i>Table 2.4</i> except that the type of seatbelt in rear-outer and rear-middle seating positions may be either a lap seatbelt or a lap-and-diagonal seatbelt with emergency-locking retractor.	

# Section 8 Setting of Speed Limits

8.1	Amendments to Land Transport Rule: Setting of Speed Limits 2003			
8.1(1)	This sec	tion a	mends Land Transport Rule: Setting of Speed Limits 2003.	
8.1(2)	Replace	clause	2.3(3)(b) with:	
	(b)	gener	aral speed limit applies to roads in rural areas (which are rally all areas that are not urban traffic areas) and prways.	
8.1(3)	Replace	clause	5.2(2)(b) with:	
	(b)	if the limit	permanent speed limit or the prevailing holiday speed is—	
		(i)	greater than 50 km/h, at least 20 km/h less than that speed limit; or	
		(ii)	50 km/h or less, at least 10 km/h less than that speed limit.	
8.1(4)	Replace <i>clause</i> $5.3(2)(b)$ with:			
	(b)	if the limit	permanent speed limit or the prevailing holiday speed is—	
		(i)	greater than 50 km/h, at least 20 km/h less than that speed limit; or	
		(ii)	50 km/h or less, at least 10 km/h less than that speed limit."	
8.1(5)	Replace	clause	6.1(2)(a) with:	
	(a)	-	cular situations or environments for which the safe speed may need to vary—	
		(i)	for different numbers and types of road users; or	
		(ii)	to manage the effects of changing traffic volumes, including to ease congestion or to control vehicle emissions; or	
		(111)	for emergency or temporary traffic management.	
8.1(6)	In <i>clause</i>	8.1(1	), after "8.1(3)" insert "and 8.1(4)".	

8.1(7) After *clause 8.1(3)*, insert:
8.1(4) Despite 8.1(1) and 8.1(2)(a), a road controlling authority may install a speed limit sign more than 20 m from the point on the road where a speed limit changes if a road user may not easily see, or readily react to, a sign that is installed within 20 m of that point.
8.1(8) Replace *clause 8.5* with:

A road controlling authority may mark on the road surface the applicable speed limit in numerals, in accordance with *Land Transport Rule: Traffic Control Devices 2004*.

## Section 9 Steering Systems

9.1	Amendments to Land Transport Rule: Steering Systems 2001
9.1(1)	This section amends Land Transport Rule: Steering Systems 2001.
9.1(2)	In clause 2.5(a), replace "Schedule 1" with "the Schedule".
9.1(3)	In Part 2, Definitions, the definition of 'New Zealand resident', replace "Immigration Act 1987" with "Immigration Act 2009".

## Section 10 Traffic Control Devices

#### 10.1 Amendments to Land Transport Rule: Traffic Control Devices 2004

- 10.1(1) This section amends Land Transport Rule: Traffic Control Devices 2004.
- 10.1(2) In *clause 4.4(4),* replace "does not comply with this rule" with "varies from the colour, shape, dimensions, words, numerals, symbols, number of elements, background, border or legend specified in *Schedule 1*".

10.1(3) After *clause 5.4(1)*, insert:

5.4(1A) Despite 5.4(1) and 5.4(2), the Agency may, by notice in the *Gazette*, authorise the installation and maintenance of a marking that varies from the colour, shape, dimensions, letters, words, numerals or symbols specified in *Schedule 2*.

10.1(4)	In <i>clause</i> .	5.4(6),	delete	"raised".
---------	--------------------	---------	--------	-----------

10.1(5) Replace *clause 5.4(6)(a)* with:

	(a) blue and is installed on, or just to the left of, the centre-line of the roadway and is—		
	<ul> <li>a non-flashing pavement marker used only to mark the presence of a fire hydrant or other water source used for firefighting; or</li> </ul>		
	<ul> <li>a flashing, illuminated pavement marker used to indicate that the road may be slippery due to frost, ice or snow; or</li> </ul>		
10.1(6)	In <i>clause 6.2(1A)(c)</i> , after "temporary traffic signals" insert "and flashing red traffic signals".		
10.1(7)	In <i>Part 2 Definitions</i> , the definition of 'Intersection', <i>paragraph (a)</i> , replace "; but" with "; and".		
10.1(8)	In <i>Part 2 Definitions</i> , the definition of 'Intersection', after <i>paragraph (a)</i> insert:		
	(ab) in relation to the intersection or meeting of a roadway and a cycle path or shared path means the area contained within the prolongation or connection of the lateral boundary lines of the roadway and the cycle path or shared path; and		
10.1(9)	In Schedule 1, Signs, after item W14-10.1, insert the three items set out in Schedule 1 to this Rule.		
10.1(10)	In Schedule 2, Markings, after M2-3A, insert the item set out in Schedule 2 to this Rule.		
10.1(11)	In Schedule 3, Traffic Signals, S4-10 Special Vehicle Displays, replace diagrams S4-10.1, S4-10.2, and S4-10.3 with the diagrams in Schedule 3 to this Rule.		

## Section 11 Tyres and Wheels

11.1	Amendments to Land Transport Rule: Tyres and Wheels
	2001

- 11.1(1) This section amends Land Transport Rule: Tyres and Wheels 2001.
- 11.1(2) In *clause 2.7(8)*, delete "to that standard".

## Section 12 Vehicle Dimensions and Mass

12.1	Amendments to Land Transport Rule: Vehicle Dimensions and Mass 2002		
12.1(1)	This section amends Land Transport Rule: Vehicle Dimensions and Mass 2002.		
12.1(2)	In 4.1(3A), Table 4.1, replace the row relating to "Width" with:		
	Width <sup>2</sup>		
	Width of two wheeled vehicles of classes AA, AB, LA, and LC	1.1 metres	
	All vehicles	2.5, or 1.25 from each side of the longitudinal centre-line of the vehicle	

## Section 13 Vehicle Equipment

# 13.1 Amendments to Land Transport Rule: Vehicle Equipment 2004

- 13.1(1) This section amends Land Transport Rule: Vehicle Equipment 2004.
- 13.1(2) In *Part 2, Definitions,* the definition of 'defence force emergency vehicle'—
  - (a) in *paragraph (b)*, after "vehicle" insert "operated by the New Zealand Defence Force"; and
  - (b) in *paragraph (c)*, replace "Force" with "Force; or"; and
  - (c) after *paragraph* (c), insert:
    - (d) a counter-terrorism response vehicle operated by the New Zealand Defence Force.

## Section 14 Vehicle Exhaust Emissions

14.1	Amendments to Land Transport Rule: Vehicle Exhaust Emissions 2007
14.1(1)	This section amends Land Transport Rule: Vehicle Exhaust Emissions 2007.
14.1(2)	In Part 3, Schedule 1, Table 2.2 – Vehicle exhaust emissions requirements for new petrol, LPG and CNG vehicles, replace "Japan 09" with "Japan 05; Japan 09" in all ten instances.
14.1(3)	In Part 3, Schedule 1, Table 2.4 – Vehicle exhaust emissions requirements for new diesel vehicles, replace "Japan 09" with "Japan 05; Japan 09" in all ten instances.
14.1(4)	In Schedule 4, Immigrants' vehicles, clause 2(a), replace "Immigration Act 1987" with "Immigration Act 2009".

## Section 15 Vehicle Lighting

# 15.1 Amendments to Land Transport Rule: Vehicle Lighting 2004

- 15.1(1) This section amends Land Transport Rule: Vehicle Lighting 2004.
- 15.1(2) Delete *clauses 2.1(7)* and *2.1(7A)*.
- 15.1(3) In *clause 2.1(8)*, delete "or 2.1(7),".
- 15.1(4) Replace *clause 3.3(2)(b)* with:
  - (b) must be fitted with one or two headlamps that emit light that is visible from a distance of 200 m when the vehicle is operated—
    - (i) between the times of sunset and the following sunrise; and
    - (ii) at any time when there is not sufficient daylight to render clearly visible a person or vehicle at a distance of 100 m.
- 15.1(5) In *clause 5.3(2)*, delete "in New Zealand".
- 15.1(6) Replace *clause* 7.4(2)(b) with:

- (b) must be fitted with one or more rearward-facing position lamp that emits steady or flashing light that is visible from a distance of 200 m when the vehicle is operated—
  - (i) between the times of sunset and the following sunrise; and
  - (ii) at any time when there is not sufficient daylight to render clearly visible a person or vehicle at a distance of 100 m.
- 15.1(7) In *clause* 7.6(1A)(a), replace "to 7.6(4)" with "and 7.6(3)".
- 15.1(8) Delete *clause* 7.6(4).
- 15.1(9) In *clause* 7.6(5), delete "7.6(4),".
- 15.1(10) In *Part 2, Definitions,* the definition of 'defence force emergency vehicle'—
  - (a) in *paragraph (b)*, after "vehicle" insert "operated by the New Zealand Defence Force"; and
  - (b) in *paragraph (c)*, replace "Force" with "Force; or"; and
  - (c) after *paragraph* (c), insert:
    - (d) a counter-terrorism response vehicle operated by the New Zealand Defence Force.
- 15.1(11) In *Schedule 3(f)(iii)*, insert "taken" before "from one part of a farm to another part of that farm".

## Section 16 Vehicle Standards Compliance

16.1	Amendments to Land Transport Rule: Vehicle Standards
	Compliance 2002

- 16.1(1) This section amends Land Transport Rule: Vehicle Standards Compliance 2002.
- 16.1(2) In *clause 2.5(2)(b)(ii)*, replace "civil" with "public".

## Schedule 1 Signs

[Reference 10.1(8)]

# [Note: graphic depictions of signs are not included in the final Rule but are included in this consultation draft to assist interpretation]

W14-11 Keep left	t		
Combination dian keep to the left sid	nond-shaped warning sign ab de of the road.	oove a supplementary messa	ge sign to remind drivers to
Warning sign			
Shape and size	diamond 600 mm square		
Background	yellow (R)		
Border	black 15 mm		
Legend	Description	Colour	Size
	"Symbol depicting two cars travelling in opposite directions, separated by a centreline"	black	400 x 600 mm
Supplementary s	sign		
Shape and size	rectangle 600 x 400 mm		
Background	yellow (R)		
Border	black 15 mm		
Legend	Description	Colour	Size
	"KEEP" "LEFT"	black	100/15.5



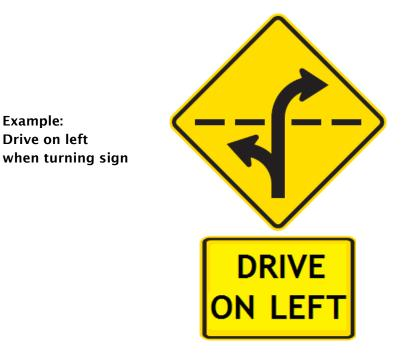
Example: Keep left sign

Example:

W14-11.1	Drive on	left - when	turnina
			carring .

Combination diamond-shaped warning sign above a supplementary message sign to remind drivers who are turning at an intersection or driveway to drive on the left side of the road.

nond 600 mm square ow (R)		
ow (R)		
black 15 mm		
Description Colour Size		
o-headed arrow wing a left and right onto the correct side road with a centre	black	620 x 480 mm
rectangle 600 x 400 mm		
yellow (R)		
black 15 mm		
scription	Colour	Size
RIVE" I LEFT"	black	100/14
	angle 600 x 400 mm ow (R) cription on the correct side road with a centre dangle 600 x 400 mm ow (R) cription	cription     Colour       o-headed arrow     black       wing a left and right     black       onto the correct side     colour       road with a centre     description       angle 600 x 400 mm     description       ow (R)     colour       k 15 mm     colour       ivE"     black



#### **Blue Frost Markers**

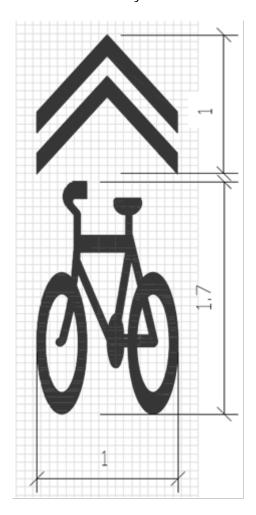
W14-12 Slow for blue frost markers			
Slow down when the blue, frost-warning, pavement markers are flashing.			
Shape and size	rectangle 750 x 750 mm		
Background	yellow (R)		
Border	Black 20 mm		
Legend	Description Colour Size		
	"SLOW FOR" "BLUE FROST" "MARKERS"	black	100/14

Example: Blue Frost Markers sign



# Schedule 2 Markings

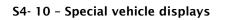
#### M2-3B – Sharrow symbol




## [Reference 10.1(9)]

# Schedule 3 Traffic Signals

## [Reference 10.1(10)]





S4- 10.1

S4- 10.2

S4- 10.3